TUBULAR "T" BEER **TOWERS**



Perfecta Stainless Division



Model Number	Finish	Faucets
PE-TTT-8-BR	Brass	8
PE-TTT-8-CH	Chrome	8
PE-TTT-8-SS	Stainless Ste	el 8
PE-TTT-10-BR	Brass	10
PE-TTT-10-CH	Chrome	10
PE-TTT-10-SS	Stainless Ste	el 10

^{*}Powder coating and PVD finishes available

STANDARD FEATURES

- · Constructed of 304 stainless steel
- No. 4 finish
- Fabricated for use with remote glycol, air-cooled or direct draw system.
- BPA and PVC free anti-microbial product lines
- Chrome plated U.S. style faucet with brass body and shank. (handles not included)
- · Includes all mounting hardware

OPTIONS

- 304 Stainless Steel faucets and shanks for beer, wine, water cocktails and liquor dispensing applications
- U.S. or European style faucets with or without flow controls
- · Faucet handles and faucet locks
- · Illuminated tap markers
- Powder coated finishes available
- · Custom sizes available: Submit your own design or have us design one around your needs

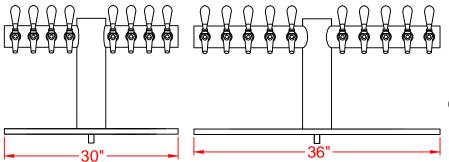
RECOMMENDED DRIP TRAY

Standard - 30" x 5" x 3/4" Surface Mount. (8 faucet) Standard - 36" x 5" x 3/4" Surface Mount. (10 faucet)



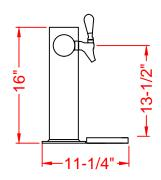
Shown Stainless Steel Drip Tray (Standard)



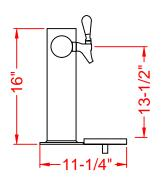


PE-TTT-8 **FRONT VIEW**

PE-TTT-10 FRONT VIEW



PE-TTT-8 **SIDE VIEW**



PE-TTT-10 SIDE VIEW