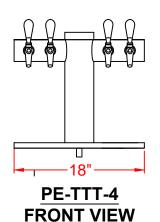
## TUBULAR "T" BEER TOWERS

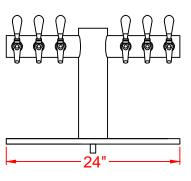
# PERFECTION

#### Perfection Equipment, Inc. Perfecta Stainless Division

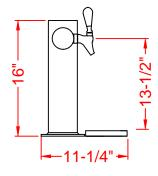




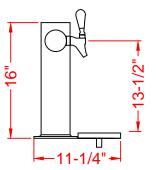




PE-TTT-6 FRONT VIEW









Model Number	Finish	Faucets
PE-TTT-4-BR	Brass	4
PE-TTT-4-CH	Chrome	4
PE-TTT-4-SS	Stainless Stee	el 4
PE-TTT-6-BR	Brass	6
PE-TTT-6-CH	Chrome	6

PE-TTT-6-SS Stainless Steel 6

\*Powder coating and PVD finishes available

#### **STANDARD FEATURES**

- Constructed of 304 stainless steel
- No. 4 finish
- Fabricated for use with remote glycol, air-cooled or direct draw system.
- BPA and PVC free anti-microbial product lines
- Chrome plated U.S. style faucet with brass body and shank. (handles not included)
- Includes all mounting hardware

#### **OPTIONS**

- 304 Stainless Steel faucets and shanks for beer, wine, water cocktails and liquor dispensing applications
- U.S. or European style faucets with or without flow controls
- Faucet handles and faucet locks
- Illuminated tap markers
- Powder coated finishes available
- Custom sizes available: Submit your own design or have us design one around your needs

### RECOMMENDED DRIP TRAY

Standard - 18" x 5" x 3/4" Surface Mount. (4 faucet) Standard - 24" x 5" x 3/4" Surface Mount. (6 faucet)



Shown Stainless Steel Drip Tray (Standard)



Rev. 08/28/19