# **BRIGITTE BEER TOWERS**





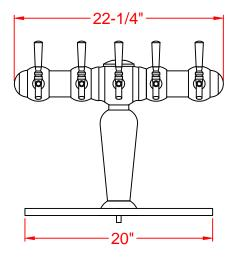




<b>Model Number</b>	Finish	<b>Faucets</b>
PE-3BRIGITTE-BR	Brass	3
PE-3BRIGITTE-SS	Stainless Steel	3
PE-5BRIGITTE-BR	Brass	5
PE-5BRIGITTE-SS	Stainless Steel	5

<sup>\*</sup>Powder coating and PVD finishes available

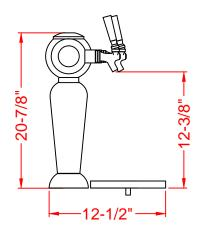
# 17-7/8"



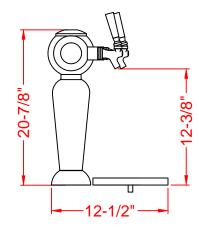
PE-3BRIGITTE FRONT VIEW

20"

PE-5BRIGITTE FRONT VIEW







**PE-5BRIGITTE SIDE VIEW** 

## STANDARD FEATURES

- · Constructed of 304 stainless steel
- No. 4 finish
- Fabricated for use with remote glycol, air-cooled or direct draw system.
- BPA and PVC free anti-microbial product lines
- Chrome plated U.S. style faucet with brass body and shank. (handles not included)
- Includes all mounting hardware

## **OPTIONS**

- 304 Stainless Steel faucets and shanks for beer, wine, water cocktails and liquor dispensing applications
- U.S. or European style faucets with or without flow controls
- Faucet handles and faucet locks
- Illuminated tap markers
- Powder coated finishes available
- Custom sizes available: Submit your own design or have us design one around your needs

## RECOMMENDED DRIP TRAY

Standard - 20" x 8" x 3/4" Surface Mount.

