"T" STYLE 4" COLUMN BEER TOWERS

PERFECTION



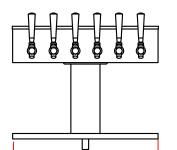
Perfection Equipment, Inc. Perfecta Stainless Division





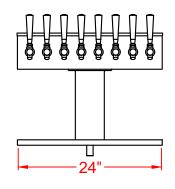
Model Number	<u>Finish</u>	Faucets
PE-5TT-BR	Brass	5
PE-5TT-CH	Chrome	5
PE-5TT-SS	Stainless Ste	el 5
PE-6TT-BR	Brass	6
PE-6TT-CH	Chrome	6
PE-6TT-SS	Stainless Ste	el 6
PE-7TT-BR	Brass	7
PE-7TT-CH	Chrome	7
PE-7TT-SS	Stainless Ste	el 7
PE-8TT-BR	Brass	8
PE-8TT-CH	Chrome	8
PE-8TT-SS	Stainless Ste	el 8

^{*}Powder coating and PVD finishes available

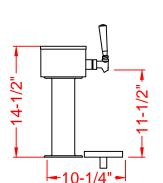


PE-5TT SAME DIMENSIONS

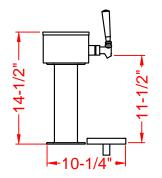
20"



<u>PE-8TT FRONT VIEW</u> PE-7TT SAME DIMENSIONS



PE-8TT SIDE VIEW
PE-7TT SAME DIMENSIONS



PE-8TT SIDE VIEW
PE-7TT SAME DIMENSIONS

STANDARD FEATURES

- Constructed of 304 stainless steel
- No. 4 finish
- Fabricated for use with remote glycol, air-cooled or direct draw system.
- BPA and PVC free anti-microbial product lines
- Chrome plated U.S. style faucet with brass body and shank. (handles not included)
- · Includes all mounting hardware

OPTIONS

- 304 Stainless Steel faucets and shanks for beer, wine, water cocktails and liquor dispensing applications
- U.S. or European style faucets with or without flow controls
- Faucet handles and faucet locks
- Illuminated tap markers
- Powder coated finishes available
- Custom sizes available: Submit your own design or have us design one around your needs

RECOMMENDED DRIP TRAY

Standard - 20" x 5" x 3/4" Surface Mount. (5-6 faucets) Standard - 24" x 5" x 3/4" Surface Mount. (7-8 faucets)



Stainless Steel Drip Tray (Standard)

