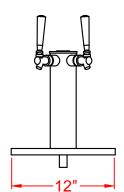
3" COLUMN BEER TOWERS PERFECTION

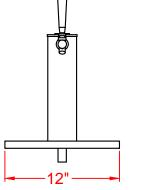
Perfection Equipment, Inc.



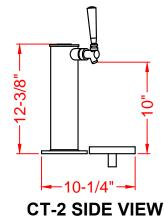








CT-2 FRONT VIEW CT-1 FRONT VIEW



Model Number	Finish	Faucets
CT-1-BR	Brass	1
CT-1-CH	Chrome	1
CT-1-SS	Stainless Stee	el 1
CT-2-BR	Brass	2
CT-2-CH	Chrome	2
CT-2-SS	Stainless Stee	el 2

^{*}Powder coating and PVD finishes available

STANDARD FEATURES

- · Constructed of 304 stainless steel
- No. 4 finish
- Fabricated for use with remote glycol, air-cooled or direct draw system.
- BPA and PVC free anti-microbial product lines
- Chrome plated U.S. style faucet with brass body and shank. (handles not included)
- · Includes all mounting hardware

OPTIONS

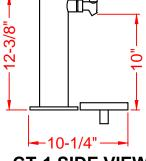
- 304 Stainless Steel faucets and shanks for beer, wine, water cocktails and liquor dispensing applications
- U.S. or European style faucets with or without flow controls
- · Faucet handles and faucet locks
- · Illuminated tap markers
- Powder coated finishes available
- Custom sizes available: Submit your own design or have us design one around your needs

RECOMMENDED DRIP TRAY

Standard - 12" x 5" x 3/4" Surface Mount.



Shown Polished Stainless Steel Drip Tray (Standard)



CT-1 SIDE VIEW

